The GATE Embedded API

Track II, Module 5

Second GATE Training Course May 2010

Outline

- 1 GATE API Basics
- 2 The CREOLE Model
 - CREOLE Basics
 - Resources, Parameters, Features
 - Annotations, Documents, Corpora
- 3 Execution Control
 - Processing Resources and Language Analysers
 - Controllers

Your First GATE-Based Project

Libraries to include

- <gate-install-dir>/bin/gate.jar
- <gate-install-dir>/lib/*.[jar|zip]

Documentation GATE Documentation

Core documentation from Sheffield

- · The Developer and Embedded User Guide
- . To see GATE Developer in action go to the movies page
- · The mailing list
- · The core GATE plugins list
- Papers / theory (and how to cite our work)
- Brochures: 4 pages or 2-pages
- · Acres of API and software docs, (Javadocs) and example code
- A Summer 2009 summary presentation
- For technical help please see the support page (or below)
- . GATE's public wiki (running on GATE wiki, of course)
- GATE release roadmap



Exercise 1: Loading a Document

Try this:

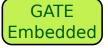
Interacting with GATE

Using GATE Developer



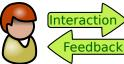






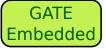
Interacting with GATE

Using GATE Developer









Using GATE API









GATE Embedded

Interacting with GATE

Using GATE Developer











Using GATE API

















Loading a Document (take 2)

```
1 package gatetutorial;
2
3 import gate.*;
 import gate.gui.*;
5
  public class Main
    public static void main(String[] args)
7
      throws Exception {
8
       // prepare the library
9
      Gate.init();
10
       //show the main window
11
      MainFrame.getInstance().setVisible(true);
12
       //create a document
13
      Factory.newDocument("This is a document");
14
15
16
```

Outline

- 1 GATE API Basics
- 2 The CREOLE Model
 - CREOLE Basics
 - Resources, Parameters, Features
 - Annotations, Documents, Corpora
- 3 Execution Control
 - Processing Resources and Language Analysers
 - Controllers

CREOLE

The GATE component model is called CREOLE (Collection of REusable Objects for Language Engineering).

CREOLE uses the following terminology:

- **CREOLE Plugins**: contain definitions for a set of resources.
- CREOLE Resources: Java objects with associated configuration.
- **CREOLE Configuration**: the metadata associated with Java classes that implement CREOLE resources.

CREOLE Plugins

CREOLE is organised as a set of plugins.

Each CREOLE plugin:

- is a directory on disk (or on a web server);
- is specified as a URL pointing to the directory;
- contains a special file called creole.xml;
- may contain one or more .jar files with compiled Java classes.
 - alternatively, the required Java classes may simply be placed on the application classpath.
- contains the definitions for a set of CREOLE resources.



CREOLE Resources

A CREOLE resource is a Java Bean with some additional metadata.

A CREOLE resource:

- must implement the gate.Resource interface;
- must provide accessor methods for its parameters;
- must have associated CREOLE metadata.

The CREOLE metadata associated with a resource:

- can be provided inside the creole.xml file for the plugin;
- can be provided as special Java annotations inside the source code (recommended).

More details about this in Module 7!



Outline

- 1 GATE API Basics
- 2 The CREOLE Model
 - CREOLE Basics
 - Resources, Parameters, Features
 - Annotations, Documents, Corpora
- 3 Execution Control
 - Processing Resources and Language Analysers
 - Controllers

GATE Resource Types

There are three types of resources:

- Language Resources (LRs) used to encapsulate data (such as documents and corpora);
- Processing Resources (PRs) used to describe algorithms;
- Visual Resources (VRs) used to create user interfaces.

The different types of GATE resources relate to each other:

- PRs run over LRs,
- VRs display and edit LRs,
- VRs manage PRs, . . .

These associations are made via CREOLE configuration.



GATE Feature Maps

Feature Maps...

- are simply Java Maps, with added support for firing events.
- are used to provide parameter values when creating and configuring CREOLE resources.
- are used to store metadata on many GATE objects.

All GATE resources are feature bearers (they implement gate.util.FeatureBearer):

```
public interface FeatureBearer{
  public FeatureMap getFeatures();

public void setFeatures(FeatureMap features);
}
```

FeatureMap Implementation

gate.FeatureMap

```
public interface FeatureMap extends Map<Object, Object>

public void removeFeatureMapListener(
    FeatureMapListener 1);

public void addFeatureMapListener(
    FeatureMapListener 1);

public void addFeatureMapListener(
    FeatureMapListener 1);
}
```

Events: gate.event.FeatureMapListener

```
public interface FeatureMapListener
extends EventListener

{
  public void featureMapUpdated();
}
```

Resource Parameters

The behaviour of GATE resources can be affected by the use of parameters.

Parameter values:

- are provided as populated feature maps.
- can be any Java Object;
- This includes GATE resources!

Parameter Types

There are two types of parameters:

Init-time Parameters

- Are used during the instantiating resources.
- Are available for all resource types.
- Once set, they cannot be changed.

Run-time Parameters

- are only avaialable for Processing Resources.
- are set before executing the resource, and are used to afect the behaviour of the PR.
- can be changed between consecutive runs.



Creating a GATE Resource

Always use the GATE Factory to create and delete GATE resources!

gate.Factory

```
public static Resource createResource(
   String resourceClassName,
   FeatureMap parameterValues,
   FeatureMap features,
   String resourceName) {
    ...
   }
}
```

Only the first parameter is required; other variants of this method are available, which require fewer parameters.

Creating a GATE Resource

You will need the following values:

■ String resourceClassName: the class name for the resource you are trying to create. This should be a string with the fully-qualified class name, e.g.

```
"gate.corpora.DocumentImpl".
```

- FeatureMap parameterValues: the values for the init-time parameters. Parameters the are not specified will get their default values (as described in the CREOLE configuration). It is an error for a required parameter not to receive a value (either explicit or default)!
- **FeatureMap features**: the initial values for the new resource's features.
- String resourceName: the name for the new resource.

Example: Load a Document (take 3)

TIP: Resource Parameters

The easiest way to find out what parameters resources take (and which ones are required, and what types of values they accept) is to use the GATE Developer UI and try to create the desired type of resource in the GUI!

Shortcuts for Loading GATE Resources

Loading a GATE document

```
import gate.*;
//create a document from a String content
Document doc = Factory.newDocument("Document text");
//...or a URL
doc = Factory.newDocument(new URL("http://gate.ac.uk"));
//...or a URL and a specified encoding
doc = Factory.newDocument(new URL("http://gate.ac.uk"),
"UTF-8");
```

Loading a GATE corpus

```
1 Corpus corpus = Factory.newCorpus("Corpus Name");
```

Exercise 2: Loading a Document (again!)

Load a document:

- using the GATE home page as a source;
- using the UTF-8 encoding;
- having the name "This is home";
- having a feature named "date", with the value the current date.

TIP: Make sure the GATE Developer main window is shown to test the results!

Outline

- 1 GATE API Basics
- 2 The CREOLE Model
 - CREOLE Basics
 - Resources, Parameters, Features
 - Annotations, Documents, Corpora
- 3 Execution Control
 - Processing Resources and Language Analysers
 - Controllers

GATE Documents

A GATE Document comprises:

- a DocumentContent object;
- a Default annotation set (which has no name);
- zero or more named annotation sets;

A Document is also a type of Resource, so it also has:

- a name;
- features.

Main Document API Calls

```
1 // Obtain the document content
public DocumentContent getContent();
3 // Get the default annotation set.
4 public AnnotationSet getAnnotations();
5 // Get a named annotation set.
6 public AnnotationSet getAnnotations (String name);
7 // Get the names for the annotation sets.
8 public Set<String> getAnnotationSetNames();
9 // Get all named annotation sets.
10 public Map<String, AnnotationSet>
    getNamedAnnotationSets();
11
12 // Convert to GATF stand-off XMI
13 public String toXml();
14 // Convert some annotations to inline XML.
15 public String toXml(Set aSourceAnnotationSet,
    boolean includeFeatures);
16
```

Annotation Sets

GATE Annotation Sets...

- maintain a set of **Node** objects (which are associated with offsets in the document content);
- and a set of annotations (which have a start and an end node).
- implement the gate.AnnotationSet interface;
- ... which extends Set<Annotation>.
- implement several get () methods for obtaining the included annotations according to various constraints.
- are created, deleted, and managed by the Document they belong to.

TIP: always use a Document object to create a new annotation set! Do not use the constructor!

Main AnnotationSet API Calls

Nodes

```
1 // Get the node with the smallest offset.
2 public Node firstNode();
3 // Get the node with the largest offset.
4 public Node lastNode();
```

Creating new Annotations

AnnotationSet API (continued)

Getting Annotations by ID, or type

```
1 // Get annotation by ID
2 public Annotation get(Integer id);
3 // Get all annotations of one type
4 public AnnotationSet get(String type)
5 // Get all annotation types present
6 public Set<String> getAllTypes()
7 // Get all annotations of specified types
8 public AnnotationSet get(Set<String> types)
```

AnnotationSet API (continued)

Getting Annotations by position

AnnotationSet API (continued)

Combined get methods

Exercise 3: The AnnotationSet API

For the document loaded in excercise 2:

- find out how many named annotation sets it has;
- find out how many annotations each set contains;
- for each annotation set, for each annotation type, find out how many annotations are present.

TIP: Make sure the GATE Developer main window is shown to test the results!

Annotations

GATE Annotations...

- are metadata associated with a document segment;
- have a type (String);
- have a start and an end Node (gate.Node);
- have features:
- are created, deleted and managed by annotation sets.

TIP: always use an annotation set to create a new annotation! Do not use the constructor.

Annotation API

Main Annotation methods:

```
public String getType();
public Node getStartNode();
public Node getEndNode();
public FeatureMap getFeatures();
```

gate.Node

```
public Long getOffset();
```

Outline

- 1 GATE API Basics
- 2 The CREOLE Model
 - CREOLE Basics
 - Resources, Parameters, Features
 - Annotations, Documents, Corpora
- 3 Execution Control
 - Processing Resources and Language Analysers
 - Controllers

GATE Processing Resources

Processing Resources (PRs) are java classes that can be executed.

gate.Executable

```
public interface Executable {
  public void execute() throws ExecutionException;
  public void interrupt();
  public boolean isInterrupted();
}
```

gate.ProcessingResource

```
public interface ProcessingResource
extends Resource, Executable

{
  public void reInit()
    throws ResourceInstantiationException;
}
```

Language Analysers

Analysers are PRs that are designed to run over the documents in a corpus.

```
1 public interface LanguageAnalyser
       extends ProcessingResource {
2
3
     // Set the document property for this analyser.
4
    public void setDocument(Document document);
5
6
     // Get the document property for this analyser.
7
    public Document getDocument();
8
9
     // Set the corpus property for this analyser.
10
11
    public void setCorpus(Corpus corpus);
12
     // Get the corpus property for this analyser.
13
    public Corpus getCorpus();
14
```

Loading a CREOLE Plugin

- Documents and corpora are built in resoruces types.
- All other CREOLE resources are defined as plugins.
- Before instantiating a resource, you need to load its CREOLE plugin first!

Loading a CREOLE plugin

```
1 //get the root plugins dir
2 File pluginsDir = Gate.getPluginsHome();
3 //Let's load the Tools plugin
4 File aPluginDir = new File(pluginsDir, "Tools");
5 //load the plugin.
6 Gate.getCreoleRegister().registerDirectories(
7 aPluginDir.toURI().toURL());
```

Exercise 4: Run a Tokeniser

Implement the following:

- Load the plugin named "ANNIE";
- Instantiate a Language Analyser of type gate.creole.tokeniser.DefaultTokeniser (using the default values for all parameters);
- set the document of the tokeniser to the document created in exercise 2:
- set the corpus of the tokeniser to null;
- call the execute () method of the tokeniser;
- inspect the document and see what the results were.

Outline

- 1 GATE API Basics
- 2 The CREOLE Model
 - CREOLE Basics
 - Resources, Parameters, Features
 - Annotations, Documents, Corpora
- 3 Execution Control
 - Processing Resources and Language Analysers
 - Controllers

GATE Controllers

- Controllers provide the implementation for execution control in GATE.
- They are called applications in GATE Developer.
- All the implementations provided by default implement a pipeline architecture (they run a set of PRs one after another).
- Other kind of implementations are also possible (but none are provided by default).
- A controller is a class that implements gate.Controller.

Implementation

gate.Controller

- all default controller implementations also implement gate.ProcessingResource (so you can include controlers inside other controllers!);
- like all GATE resources, controllers are created using the Factory class;
- controllers have names, and features.

Default Controller Types

The following default controller implementations are provided (all in the gate.creole package):

- SerialController: a pipeline of PRs.
- ConditionalSerialController: a pipeline of PRs.

 Each PR has an associated RunningStrategy value which can be used to decide at runtime whether or not to run the PR.
- SerialAnalyserController: a pipeline of LanguageAnalysers, which runs all the PRs over all the documents in a Corpus. The corpus and document parameters for each PR are set by the controller.
- RealtimeCorpusController: a version of SerialAnalyserController that interrupts the execution over a document when a specified timeout has lapsed.

SerialAnalyserController API

SerialAnalyserController is the most used type of Controller. Its most important methods are:

```
// Adds a new PR at a given position
    public void add(int index, ProcessingResource pr);
2
    // Adds a new PR at the end
    public void add(ProcessingResource pr);
4
     // Replaces the PR at a given position
    public ProcessingResource set (int index,
6
         ProcessingResource pr);
     // Remove a PRs by position
8
    public ProcessingResource remove(int index);
     // Remove a specified PR
10
    public boolean remove(ProcessingResource pr);
11
    // Sets the corpus to be processed
12
    public void setCorpus(gate.Corpus corpus);
13
    // Runs the controller
14
    public void execute() throws ExecutionException;
15
```

Exercise 5: Run a Tokeniser (again!)

Implement the following:

- Create a SerialAnalyserController, and add the tokeniser from exercise 4 to it;
- Create a corpus, and add the document from exercise 2 to it;
- Set the corpus value of the controller to the newly created corpus;
- Execute the controller;
- Inspect the results.

Controller Persistency (or Saving Applications)

- The configuration of a controller (i.e. the list of PRs included, as well as the features and parameter values for the controller and its PRs) can be saved using a special type of XML serialisation.
- This is done using the gate.util.persistence.PersistenceManager class.
- This is what *GATE Developer* does when saving and loading applications.

Implementation

gate.util.persistence.PersistenceManager

```
1 // Serialises the configuration of a GATE object
  // to a special XML format.
  public static void saveObjectToFile(Object obj,
       File file) throws PersistenceException,
4
5
       IOException ;
6
  // Re-creates the serialised GATE object from the saved
  // configuration data.
  public static Object loadObjectFromFile(File file)
       throws PersistenceException, IOException,
10
       ResourceInstantiationException;
11
  // Loads a GATE object from a [remote] location.
  public static Object loadObjectFromUrl(URL url)
       throws PersistenceException, IOException,
14
       ResourceInstantiationException;
15
```

Thank you!

Questions?

More answers at:

- http://gate.ac.uk (Our website)
- http://gate.ac.uk/mail/(Our mailing list)